



Rock n Roll with Pinhole®

The coolest treatment for gum recession Scalpel-free, Suture-free, Graft-free



Sal Gaytan, **Director**

2015

2016

2016

Over 1,000 doctors have been trained world wide in PST!®





December 4-5,

March 4-5.

January

January

March

8-9.

February 19-20, 2016

As seen on:











Dr. John Chao, D.D.S., J.D. the inventor of The Chao Pinhole® Surgical Technique

*Method Patent No. US 8,202,092 B2 **Instrument Patent No. US 8,007,278 B2

Academy

Program Approval for Continuing Education of General Dentistry -

All seminars are held on Friday & Saturday Chao Pinhole® is pleased to offer 0% interest financing on the tuition of \$5,500.0% interest for 12 months @ \$458.00 per month. **....Lending**Club

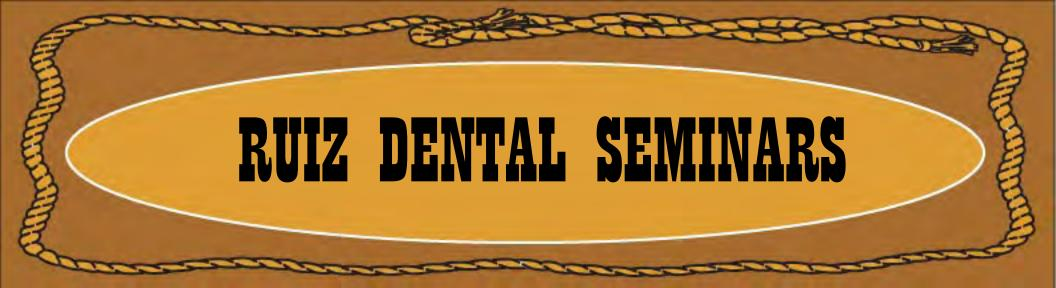
18-19, 2016

22-23, 2016

© All Rights Reserved

Chao PINHOLE ® SURGICAL TECHNIQUE (888) 603-2953 / PinholeAcademy.com

Course Fee: \$5,500 • 14 CE Units for all Licensees & Staff • 100 S. First Street, Alhambra, CA 91801 (Los Angeles) There are 13 patented PST instruments per cassette • Each cassette sold separately at the seminar for \$4,000.



2-DAY TEAM EVENT

DECEMBER 3RD & 4TH, 2015

JOIN DYNAMIC SPEAKERS

DR. RUIZ, DR. HOMOLY

FOR THE

10TH ANNIVERSARY CELEBRATION




LOS ANGELES INSTITUTE of Clinical Dentistry &

RUIZ DENTAL SEMINARS INC.



DAY 1 - DR. RUIZ

Learn Dr. Ruiz's treatment acceptance secrets for doctor and staff & why Supra-gingival dentistry is predictable for the dentist & healthy for the patient.



DAY 2 - DR. HOMOLY

Dr. Homoly, one of dentistry's leaders in practice building will be speaking on treatment presentation acceptance, team building and motivation.

WHEN:

DECEMBER 3RD & 4TH, 2015 9:00 - 5:00 EACH DAY COCKTAILS / DANCING 5:00 ON THE 4TH

WHERE:

HOLIDAY INN BURBANK 150 E. Angeleno Ave. Burbank, CA 91502

14 CE UNITS

DENTIST - \$199 STAFF MEMBER - \$99

COCKTAIL RECEPTION AND DANCING TO FOLLOW ON THE EVENING OF THE 4TH

TO REGISTER: www.ruizdentalseminars.com or call (818) 729-9121





PRACTICAL, PREDICTABLE AND BEAUTIFUL DIRECT ANTERIOR AND POSTERIOR COMPOSITE RESTORATIONS INCLUDING FULL MOUTH COMPOSITE REHABILITATION

Three Day Course • Live Patient Demonstration & Workshop • 21 CE Hours

WORKSHOP OBJECTIVES:

- Learn and perform predictable techniques for class II & III composite restoration
- Learn why and how supra-gingival restorations are better and easier.
- Place highly esthetic anterior class IV & full composite veneers
- Identify and put in to practice: principle of form, texture and color necessary to perform beautiful composite restorations
- Recognize when and how to use opaquers, modifiers and tints
- Describe and perform a simple and effective finishing and polishing technique
- Learn how and when to use different matrix systems
- Perform a full mouth rehabilitation with direct composite after learning the principles and rationale.

SCHEDULE

January 14 - 16, 2016 July 28 – 30, 2016

@ The LA Institute @ The LA Institute \$2,999 or \$2,799 FOR EARLY REGISTRATION (30 DAYS PRIOR TO EVENT)

THIS EVENT WILL SELL OUT SO REGISTER EARLY

ASSISTANT BOOTCAMP

Three Day Course • Live Patient Demonstration & Workshop • 21 CE Hours Faculty: Dr. Patricia Ryan-Martin

Experience shows that a motivated and qualified dental assistant is very valuable to any dental practice and can increase productivity and the enjoyment of dentistry. In this highly practical workshop, your assistant will be educated and motivated.



AT THE END OF THIS WORKSHOP YOUR ASSISTANT WILL:

- Learn how to make beautiful provisionals for veneers and onlays.
- Learn principles of communication and education to improve treatment acceptance.
- Learn specific techniques to assist for adhesive dentistry procedures.
- Learn specific techniques to assist for occlusal therapy and how to take occlusal records.
- And much more...

SCHEDULE

February 12 - 13, 2016

@ The LA Institute



THIS EVENT WILL SELL OUT SO REGISTER EARLY.

EVIDENCE BASED MINIMALLY INVASIVE IMPLANT DENTISTRY

Three Day Course • Live Patient Demonstration & Workshop • 21 CE Hours

WORKSHOP OBJECTIVES:

- Learn the current provisions of the Academy of Osseointegration
- How to choose between regular, narrow and mini-implants
- Perform four simulated, yet realistic implant placements using correct surgical protocol
- Perform four simplest and predictable restorative procedures!
- What x-rays and records are really necessary
- Simple surgical procedures to ensure safe and predictable results
- When it's better to refer
- Detailed equipment and supplies list will be provided for immediate implementation
- A system to keep implant parts costs down! Charge less to patients and have higher profits



March 3 - 5, 2016 July 14 - 16, 2016 @ The LA Institute

@ The LA Institute

\$3,490 or \$3,290 FOR EARLY REGISTRATION (30 DAYS PRIOR TO EVENT)

THIS EVENT WILL SELL OUT SO REGISTER EARLY.

IMPLEMENTING OCCLUSAL THERAPY WORKSHOP

Three Day Workshop • 21 CE Hours USING THE OCCLUSAL DISEASE MANAGEMENT SYSTEM: LEVEL 1

WORKSHOP OBJECTIVES:

- Learn easy and reliable diagnosis using the 7 signs and symptoms of OD
- Perform an 11 point comprehensive occlusal & TMJ clinical evaluation to assess TMJ health and improve restorative longevity
- Learn the indispensable 3 Golden Rules of occlusion
- Learn how and when to use night guards and splints
- Perform diagnostic cast study evaluation and trial equilibration, additive or subtractive
- Perform several recordings of CR bite, load testing, face bow records and other indispensable skills needed for occlusal diagnosis and therapy
- Perform an occlusal and TMJ examination of yourself with a full treatment plan

SCHEDULE

March 24 - 26, 2016 June 23 - 25, 2016 November 17 - 19, 2016 @ The LA Institute

@ The LA Institute

@ The LA Institute

\$3,490 or \$3,290 (30 DAYS PRIOR TO EVENT)

OUR CURRICULUM

OCCLUSION WORKSHOPS:



Level 1: IMPLEMENTING OCCLUSAL THERAPY WORKSHOP





Level 2: RESTORING WORN DENTITION

SUPRA-GINGIVAL RESTORATIVE DENTISTRY WORKSHOPS:



ANTERIOR VENEERS & PJC'S



POSTERIOR ONLAYS
AND FULL CROWNS



IMPLANT WORKSHOPS:



MINIMALLY INVASIVE IMPLANT DENTISTRY

TEAM LECTURES:




21ST CENTURY DENTISTRY WITH FORTUNE MANAGEMENT

TEAM WORKSHOPS:




ASSISTANT BOOTCAMP WITH DR. PATRICIA RYAN-MARTIN



21ST CENTURY DENTISTRY

January 29, 2016 San Diego February 26, 2016 Vegas \$249 FOR DENTIST \$99 FOR STAFF

www.ruizdentalseminars.com (818) 729-9121





AWARD WINNING END OF THE YEAR SPECIAL



Call (800) 397-6046

Sensors starting as low as

\$3,999

FREE Installation, Set-Up and Training Offer Expires December 31, 2015

























DENTIMAX PRACTICE MANAGEMENT



10% OFF

Any Practice Management Purchase EXPIRES DECEMBER 31, 2015

- Scheduling
- Billing
- F-claims
- Statements
- Treatment Planning
- Recalls
- Perio charting
- PSR exam
- Electronic prescription writing
- Time clock

- Clinical charting
- Document center
- Advanced scheduling
- ADA codes
- Credit card module
- Text/email patients
- Office messaging
- Auto clinical notes
- Lab tracking
- Appointment Book Pro
- And more!

DENTIMAX ONLINE

Set Up Fee\$1	99
Single License\$99/n	no
Unlimted Licenses/Provider \$299/n	no

DENTIMAX ONSITE

Call for personalized quote





9th Annual Comprehensive Dental Skills Series

Knott's Berry Farm Resort Hotel

Nov 22, 2015: Implants in the Esthetic Zone: How to Avoid Disaster AND Make Beautiful Restorations *Dr. Mike Smilanich* is nationally renowned educator on advanced reconstructive techniques and aesthetic implant rehabilitation.

Jan. 24, 2016: Techniques and Tools Needed for Great Pediatric Dentistry & Treating Trauma Cases *Dr. Kaneta Lott* is a Board Certified Pediatric Dentist who lectures nationally on Pediatric Dentistry and Dental Traumatology.

Feb. 28: Extractions, Implant Site Development Techniques and Soft Tissue **Grafting** *Dr. Tim Silegy* is a Diplomate of the American Board of Oral and Maxillofacial Surgery and maintains a private practice. He has published articles in the Journal of Oral and Maxillofacial Surgery, lectures internationally and was the first ever OMS to appear on ABC's hit television program Extreme Makeover.

March 13: OSHA, Infection Control & the California Dental Practice Act Nancy Andrews, RDH, has entertaining methods to help the dental team navigate the sea of state and federal regulations.

April 17: Contemporary Restorative Trends: Separating Fact from Fiction Dr. Dan Ward serves as editor of the ASDA Journal and is also is an Assistant Clinical Professor at The Ohio State University and in private practice in Columbus, Ohio.

May 22: Current Advances in Endodontic Treatment Dr. Matthew Chesler is an Endodontist currently practicing in the U.S. Navy. He has lectured extensively on a wide variety of Endodontic topics relevant to GPs.

Knott's Berry Farm Resort Hotel, 7675 Crescent Ave, Buena Park, CA (Beach Blvd. exit of the 5, 405 & 91 Fwys)

ALL COURSES ARE ON SUNDAYS (8AM-4PM)
AND 7 CA CES EACH
\$139 EACH OR THE ENTIRE
6 COURSE SERIES (42 CA & AGD CES)
FOR ONLY \$499

BONUS
HANDS-ON
COURSE:
ONLY
\$229

Dec. 20, 2015: Hands-on Intro to Extraction Sockets: From Tooth Removal to Regeneration Dr. Kyle Stanley, is a clinical instructor at USC and has lectured internationally on dental esthetics in combination with extractions surgery and dental implants.

COURSE SERIES SPONSORED BY:











COURSE TOPICS

Implants in the Esthetic Zone: Dr. Smilanich will cover many implant and related topic to help GPs nagivate implant cases in the esthetic zone, including: Tooth Loss In The Anterior Maxilla ♦ Options for Replacement ♦ Implants; Heaven or Hell? ♦ Treatment Planning for Success ♦ Stages of Placement; Single Stage, Two Stage, Pros and Cons ♦ Immediate Restore; When Do We Immediate Load? ♦ Success Through Experience ♦ Impressioning, Cementation and More!

Hands-on Intro to Extraction Sockets (this course requires and additional fee) Participants will learn how to properly evaluate and communicate patient options for tooth removal. In addition, they will learn surgical techniques with proper instrumentation, the conditions for guided bone regeneration, and material choice in the preservation and augmentation of an extraction socket site. Topics include: Smile & Implant Provisionals and Abutment Design ◆ Management of Socket Grafts ◆ Hands-on Socket Grafting with and without a buccal plate ◆ Guided Surgery Planning and Immediate Implant Placement ◆ Basics of Guided Bone Regeneration (Horizontal Ridge Augmentation) ◆ Hands-on Guided Bone Regeneration for the deficient ridge

Pedo and Treating Trauma: This course will explore the additional skills needed to providedental care to the pediatric patient including tried and true procedures as outlined below: Effective use of stainless steel crowns ♦ Necessary and effective pulp therapy ♦ Benefits of bilateral and unilateral space maintainers ♦ How to successfully take an impression ♦ How to diagnose and provide treatment plans ♦ Determine appropriate X-Ray's for young patients ♦ Appropriate use of fluoride ♦ Current options for repairing anterior primary teeth ♦ Understanding of the healing process for trauma and a Step-by step evaluation approach ♦ Logical evaluation form that reviews extra and intra-oral soft tissues / facial and dental bones / periodontia and tooth structures ♦ Pre-packaged trauma supply list and a listing of the necessary radiographs, clinical tests, specialists referral list and at timetable for follow-up treatment

Oral Surgery for GPs: Dr. Silegy's presentation focuses on topics relevant for contemporary dentistry and helping GPs know what procedures they can safely add in to their practice and when to refer out to specialists. Topics Include: Surgical removal of the impacted 3rd molar: Maxillary and Mandibular ◆ Surgical removal of erupted molars, erupted 3rd molars and retained roots ◆ Patient assessment and planning for a continuum of treatment challenges from recession defects, extraction site management, immediate implant placement, through more complex hard and soft tissue defects ◆ Case studies and video demonstrating connective tissue grafting with closed harvest from the palate and tuberosity, as well as, management of combined bone and soft tissue defects.

OSHA, Infection Control and the CA Dental Practice Act: This course will not only entertain you and your staff but will enable attendees to meet license renewal requirements and state and federal requirements for OSHA Bloodborne Pathogen training, the California Dental Practice Act and Infection Control.

The Latest Restorative Trends: Modern dentistry is ever changing with new materials and techniques. Long held beliefs may not always be accurate and it is difficult to decide which to implement. With our aging population it is also important to use age-appropriate restorative materials. His subjects will include: review the development of dentin bonding agents and understand the challenges including post operative sensitivity, MMPs, aprismatic enamel and hydrolyzation ◆ Review the improvements in composites including pre-polymerized, glass ionomer, spherical, and nano fillers and new resin polymers ◆ Updated pulp capping protocols ◆ New products that improve patient- new tooth whitening systems, anesthesia buffering, sonically activated composite systems & resin infiltrated micro-invasive techniques ◆ Crown & bridge materials to simplify treatment ◆ Innovative smile design to predictably produce esthetic smile outcomes

Current Scientific Treatments in Endo: This course is designed for the dental clinician who desires to stay at the forefront of the latest scientific advancements, endodontic techniques and schools of thought. Discussion will include: NiTi metallurgy and irrigation technologies that are cutting edge and changing endodontics ◆ The Science & Physics of Instrumentation: Advances in metallurgy and file engineering that address cyclic fatigue and file separation. ◆ Efficiency with Fewer Files: Design enhancements that deliver consistent canal shapes in less time and with fewer instruments ◆ Energized Irrigation Protocols: New technologies and techniques for removing bacteria and the smear layer ◆ Obturation: State of the art, centrally condensed gutta-percha technologies vs. single-cone techniques.

REGISTRATION

TUITION	6 COURSES	EACH INDIVIDUAL COURSE
More than 14 days	Dentist: \$499 , Staff: \$299	Dentist: \$139, Staff: \$119
before an event	Add Hands-On Oral Surgery: \$229	Hands-On Oral Surgery: \$329
Less than 14 days	Dentist: \$519 , Staff: \$319	10/25 Lecture - Dentist: \$159, Staff: \$139
before an event	Add Hands-On Oral Surgery: \$249	Hands-On Oral Surgery: \$349

Fees include continental breakfast, CE credits and free hotel parking. Registration is at 7:30am, courses are 8am-3:30pm. It is an extra \$20 fee for all onsite and walk-in registrations.

it is an extra \$20 fee for an onsite and	walk-iii legistiations.				
Last Name	First Name	Email	Phone		
Address		City	State Zip		
Cancellation Policy: Series registration is non-refundable. For individual courses, with written cancellation at least 14 days prior to a seminar, a refund will be issued less a \$50 cancellation fee. No refund or credit less than 14 days from an event.					
Additional registrants		Course Dates:	Total Amount		

Register online at www.xcelseminars.com

Mail checks: Xcel Seminars, PO Box 441745, Aurora, CO 80044 • If you have any questions please call Erin at 310-663-4055 • Fax: (866) 332-5891



Although Xcel Seminars does have sponsorship relationships with dental manufacturers and suppliers, we are dedicated to providing only evidence-based information in our courses.

Approved PACE Program Provider FAGD/MAGD Credit Approval does not imply acceptance by a state or provincial board of dentistry or AGD endorsement. (10/01/15) to (09/30/2019) We are a California Board Approved provider, permit #4536